



Certified Products Database Update

May 15, 2019 Denver, CO 10:00 am – 12:00 pm



Agenda



- 1. Project Background
- 2. Certification Portal Resources
- 3. Additional Standards
- 4. Operational Manual Updates





Project Background







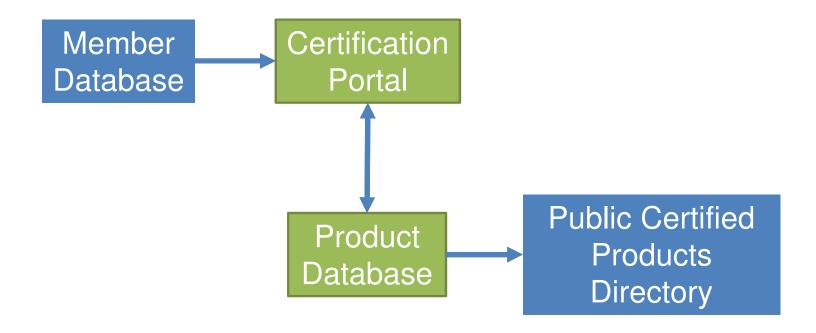
Member Database Product Database

Submission Portal Public Certified Products Directory



Projects Summary







Certification Portal Users



Manufacturer

- Submit products for certification
- Revise submissions

Test Lab

- Review submitted product data
- Approve or reject submissions

BHMA Staff

 Approve or reject submissions approved by test labs





Certification Portal Approach



May 2019: A156.1 Launch

June 30:

Transition all A156.1 certified product data into database

Develop additional standards

Launch additional standards



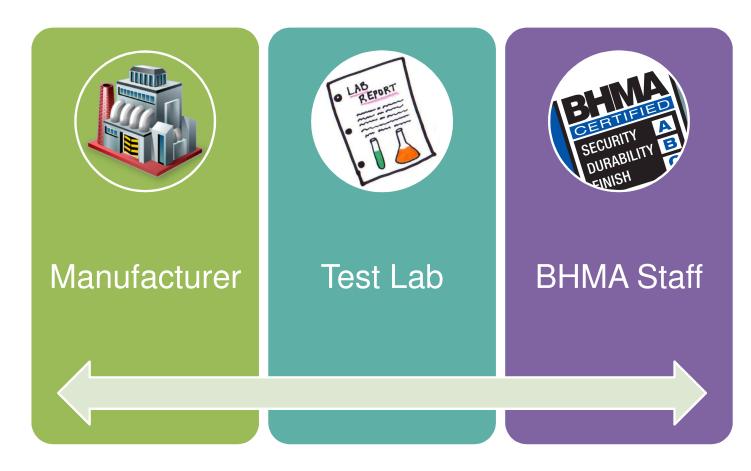


Certification Portal Resources











Webinar Posted

RESOURCES

MEMBERSHIP

NEWS

ABOUT US







Certification Program

Participants in the BHMA® Certification Program voluntarily submit a hardware product to independent laboratory testing to confirm that the product fully meets the criteria of its ANSI/BHMA standard. Infactory audits are coordinated periodically to assure that products comply to the standard. Products

dershardware.com/Certification-Program

Operational Manual

Certified Products Directory

Search By Standard

Search By Company

How To Certify Your Product +



Webinar Posted



HOME ANSI/BHMA STANDARDS CERTIFICATION PROGRAM SUSTAINABILITY RESOURCES MEMBERSHIP NEWS ABOUT US

Certification Program / Certification Portal

Certification Portal

In this area you will access and manage your company's BHMA product certifications. Temporarily only A156.1 – Butts and Hinges have been upload.

Login to access the Certification Portal

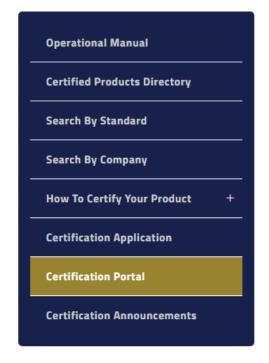
User name is your email address.

You must be listed with a "CPD Certification Management" relationship status on your organization's record to access this area.

To certify or update certifications to other BHMA standards, or to find out when all other certification will be entered into the new directory, please contact us directly: bhma@kellencompany.com

Resources for using the BHMA Certification portal

- View the BHMA CPD Manufacturers webinar
- View the PDF presentation of the BHMA CPD Manufacturers webinar
- View the BHMA Certification Portal User Manual





User Manual



Certification Portal User Manual is available for download on the certification portal







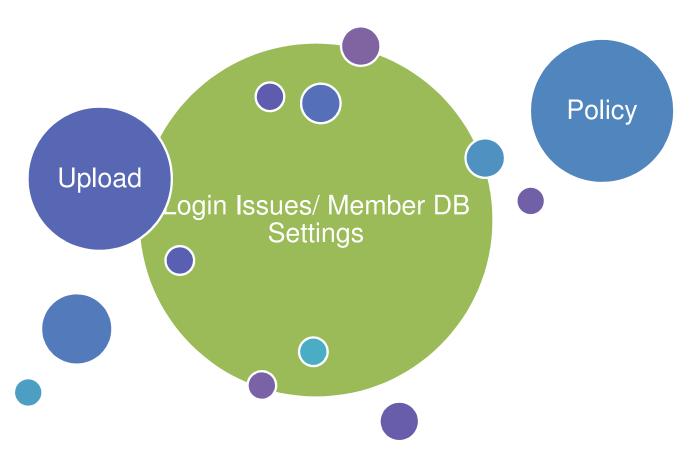


- Bugs, issues, and/or ideas for improvement:
 - Click the "Contact" button at the bottom left corner of the page, OR
 - Email Larry McClean (<u>LMcClean@kellencompany.com</u>)
- Provide as much information as possible:
 - What you were trying to do & what happened
 - Include screenshots and narrative information



Feedback So Far









Development for Additional Standards









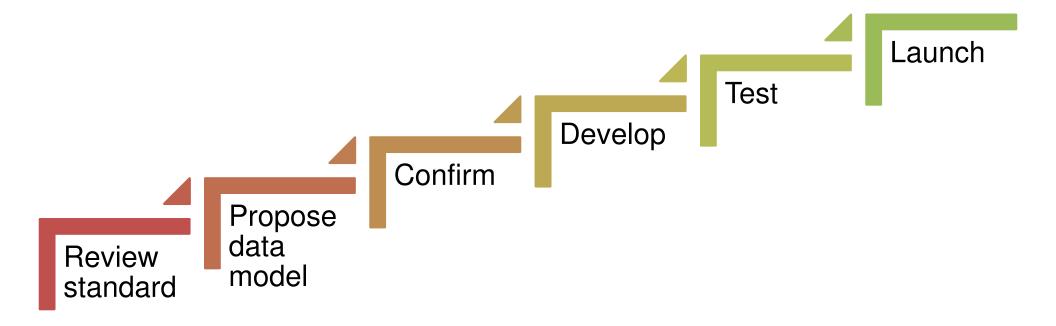


Group 1		Group 2		Group 3		Group 4		Group 5		Group 6 (Maintenance Individual Projects)	
1	Butts & Hinges	8	Stops & Holders	11	Cabinet Locks	3	Exit Devices	2	Locks & Latches	33	Battery Powered
		15	Release Devices	12	Interconnected	4	Closers	5	Cylinders		
			Low Energy Doors	14	Sliding & Folding	9	Cabinet Hardware	13	Mortise Locks		
		29 Exit Locks, 16 Auxiliary 21 The		Thresholds	25	Electrified Locks					
		38	8 Low Energy Self Closing 22 Gasketing		Gasketing	30	HiSecurity Cylinders				
		39 Residential Bored		26	Continuous Hinges	23	Electromagnetic	36	Auxilliary Locks		
		40	Residential Deadbolt	32	IDOA's	24	Delayed Egress			-	
	·			37	Multipoint Locks	31	Electric Strikes				
				41	SM2E						



Process for A156.1 and Beyond











What documentation is necessary to prove certification?

What performance data must be reported?

What would be helpful to provide to customers?

What are valid inputs for each data field?



Step 2: Propose Data Model



Document in spreadsheet format Fields: re-use from .1 or create new ones Dropdowns vs. free text Create upload spreadsheets



Step 3: Confirm



Double check final documentation against the standard

Go through at least one example exercise with a currently certified product

Confirm that everything is correct

Any changes after development begins will add to cost







- D+R team adds functionality to support additional standards
- D+R team adds to database and certification portal
 - OEM upload spreadsheet + web form
 - Private label upload + web form
 - Re-certification download + web form



Step 5: Test



Task force tests

Testing complete

Launch on live site



Step 6: Launch



Development

D+R testing

Dummy data

Staging

Task force testing

Dummy data

Live

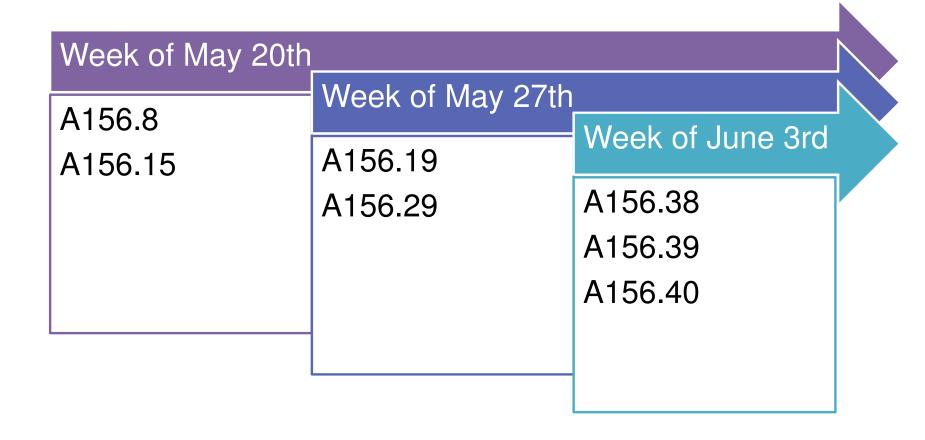
REAL submissions

REAL data



Group 2 Standards: Review Timeline







Questions?



David Bernstein (dbernstein@kellencompany.com)

Erika Burns (eburns@drintl.com)





Operational Manual and Policy Updates





Additional Slides



Certification Workflow



Submit

Manufacturer submits products for certification

Expires

(4 years from test report date)

Test Lab Review

Approves or rejects submission

Certified

Products are certified upon BHMA staff approval

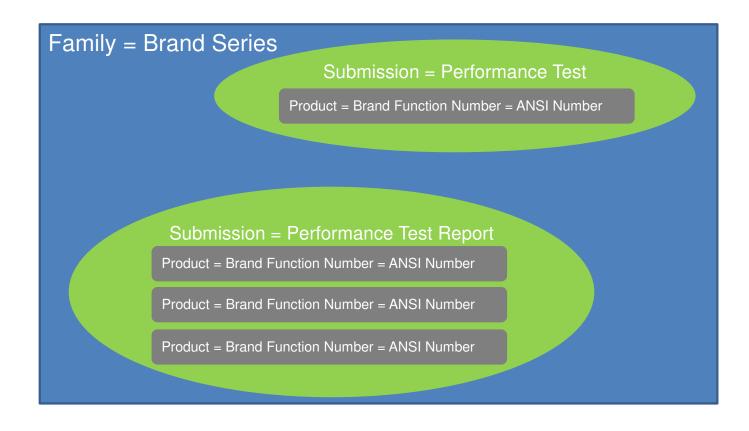
BHMA Staff Review

Approves or rejects submission











Public CPD



HOME ANSI/BHMA STANDARDS CERTIFICATION PROGRAM SUSTAINABILITY RESOURCES MEMBERSHIP NEWS ABOUT US

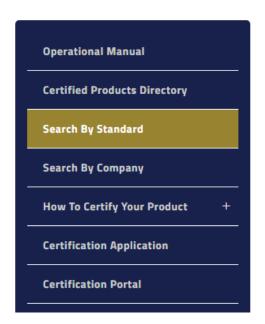
Certification Program

Certification Program / Search By Standard

Search By Standard

Dropdown to	Select		▼ Drop	down to Selec	Reset >							
Product Line			Compa	Company								
			▼ Drop	down to Selec	•	Search ▶						
Keyword ANSI/BHMA Standard												
A156.33	A156.34	A156.35	A156.36	A156.37	A156.38	A156.39	A156.40					
A156.25	A156.26	A156.27	A156.28	A156.29	A156.30	A156.31	A156.32					
A156.17	A156.18	A156.19	A156.20	A156.21	A156.22	A156.23	A156.24					
A156.9	A156.10	A156.11	A156.12	A156.13	A156.14	A156.15	A156.16					
A156.1	A156.2	A156.3	A156.4	A156.5	A156.6	A156.7	A156.8					

ANSI/BHMA A156.1 Butts and Hinges





ANSI Numbering



